

ABDOMINAL AORTIC & JUNCTIONAL TOURNIQUET-STABILIZED (AAJT-S)

HEMORRHAGE STOPS HERE



- ◆ Multi-purpose life saving device
- Axilla, abdominal, pelvic, inguinal indications
- Only device cleared for abdominal use
- >> Immobilizes pelvic fractures and stops bleeding
- ◆> Proven equivalent to Zone 3 REBOA*
- Easy to apply

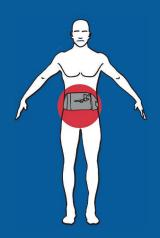
*Rall, Jason M., et al. "Comparison of Zone 3 Resuscitative Endovascular Balloon Occlusion of the Aorta and the Abdominal Aortic and Junctional Tourniquet in a Model of Junctional Hemorrhage in Swine." Journal of Surgical Research, vol. 226, 2018, pp. 31-39







Multi-functional Hemorrhage Control

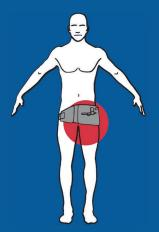


Abdominal

The AAJT-S compresses the abdominal aorta when applied at the mid-abdomen to contro bleeding in the pelvis, groin and legs.

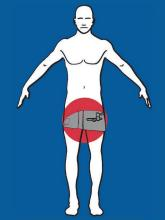


Axilla



Inguinal

The JT-S can be positioned to stop bleeding for left or right lower leg hemorrhages.



Pelvic Fractures

The AAJT-S is cleared to stabilize the pelvis and can reduce the size of the abdominal cav th



Zone 3 - REBOA

The AAUT-S as been, proven to be equivalent to Zone 3 REBOA* when applied at the mid-abdominal level.

Easy to Use - Wide Coverage Area - Multi-Purpose

5 Steps To Success

- Secure device around torso.
 Connect ladder strap until RED meets RED.
- Position bladder over target site.
- 3. Tighten belt and remove all slack.
- 4. Use ratcheting buckle to complete tightening.
- 5. Inflate bladder until GREEN indicator shows.

What Makes The AAJT-S Different



Saves Humans Life



Light Weight & Compact



Researched & Proven

- Stops Bleeding
- Battlefield Tested



- Saves Lives
- Scientifically Proven







